JX 1-180 B10 NT 20 🐼



Electric - Qmax 25 m³/h - 416 l/min (110 USgpm) - Hmax 37 m (121 ft) Code not yet assigned



Suction port Threaded - 1 1/2" ISO 228 (BSP) Delivery port Threaded - 1 1/2" ISO 228 (BSP) Qmax 25 m³/h - 416 l/min (110 USgpm) Hmax 37 m (121 ft) Solids handling 11 mm (0.4") Motor power 4 kW - 5,5 HP Motor type **IEC** standard **Cast iron frame** Motor brand CEMP Weight 110 kg (243 lb)

Product Data

Indicative picture of the product

Close-coupled self-priming centrifugal pump with electric motor

Characteristics

The J series self-priming centrifugal pumps are used in applications where a rapid priming capacity is required from demanding suction heights combined with the ability to transfer and manage polluted fluids, dirty and abrasives with suspended large diameter solids. The system is based on an inspectable pump casing which also acts as a water tank allowing a first quick priming without auxiliary systems, simplifying management of the system and reducing the time for maintenance. Within the physically permitted suction height limits, J pumps are a more comfortable and reliable solution than submersible pumps and vertical submersed impeller pumps. JX pumps include a thermocouple for back-sealing quench fluid temperature measurement. The pumping units in accordance with Directive 2014/34 / EU, have the following identification marking:

(E (Ex) II 2/2 G Ex IIB T5...T3 Gb X

Applications

Industry:

clean, dirty, sandy, muddy, neutral, alkaline, acidic liquids; low viscous petroleum products, solvents even if dirty; milk of lime, caustic soda; washing, cooling, recirculation, smoke scrubbing.

Treatment:

pumping polluted corrosive wastewater containing sand, mud or solids in suspension; dosing neutralizing liquids; pumping out settled sludge.

Benefits

1) Rapid self-priming Without foot valve up to a height of 7.5 m (24.5 ft)

2) High resistance To abrasive liquids which are turbid and sandy

3) Semi-open impeller High thickness casting impact resistant

4) Wear plate

Easily replaceable stainless steel wear plate, front to the impeller

5) Easy maintenance

Removable front cover for direct access to the impeller

Naval:

loading and unloading; bilge pumping; washing, firefighting, stripping, sanitary duty and circulation.

Agriculture:

surface irrigation; liquid manure oxygenation; transfer and spraying liquid manure or fertilizers; distribution of liquid animal feed; transfer of wine must; washing.

Varisco S.r.I. has certified its Quality, Environment and Safety Management System in accordance with the requirements of the international standard ISO 9001-14001-45001, recognized by the Lloyd Register.

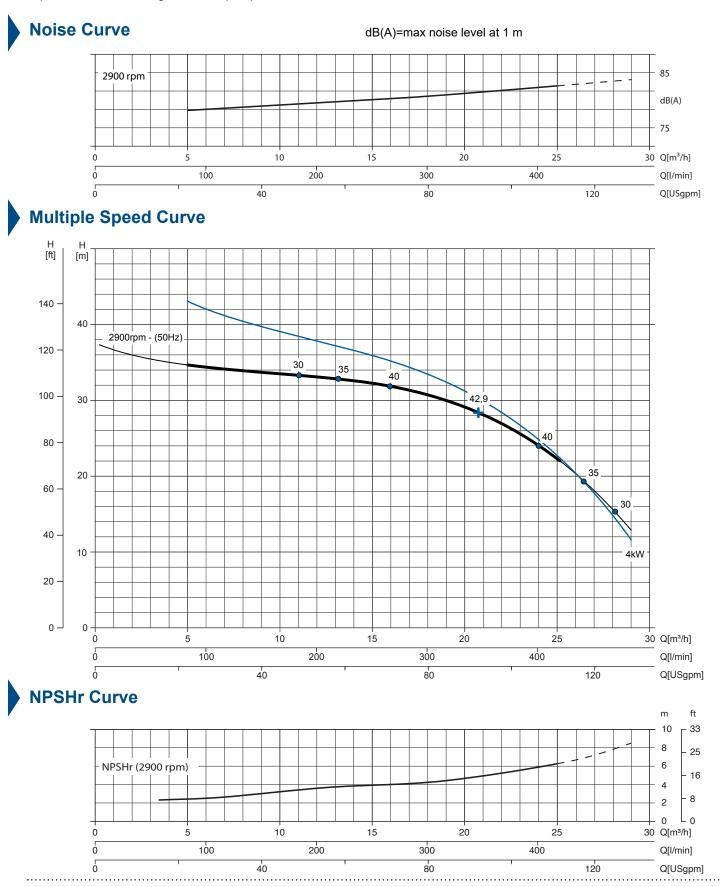
Data sheet: code not yet assigned © Varisco S.r.l. 2021

JX 1-180 B10 NT 20 🐼



PERFORMANCE CURVES

Test according to UNI EN ISO 9906 standard - level 2B Test liquid: clean water, density 1.000 kg/m³ Spherical solids handling: D.11 mm (0.4") Priming time (2,900 rpm): **26s from 1,5 m (5 ft)** Installed power: **4 kW - 5,5 HP (2900 rpm)**



www.varisco.it

JX 1-180 B10 NT 20



TECHNICAL DATA

Pump

Fullip	
Pump model	J1-180
Qmax [2,900 rpm]	25 m³/h - 416 l/min (110 USgpm)
Hmax [2,900 rpm]	37 m (121 ft)
Suction port	Threaded - 1 1/2" ISO 228 (BSP)
Delivery port	Threaded - 1 1/2" ISO 228 (BSP)
Impeller type	Semi-open, 4 vanes
Solids handling	11 mm (0.4")
Casing	ASTM A351 CF3M stainless steel + zinc anodes
Impeller	ASTM A351 CF3M stainless steel
Wear plate	ASTM A351 CF3M stainless steel
Non-return valve	Check-valve, FKM
Shaft	SAF 2205 stainless steel
Mechanical seal	Silicon carbide / Silicon carbide
Elastomers	FKM
Lubrification	Liquid
Thermocouple	"J" type - Temperature range from 0° up to 300°C
Oiler	Glass - Capacity 140 cc

Motor

220 VD/380 VY ± 5% 7,5 A (Y) 7.4 88,1% (IE3)	230 VD/400 VY ± 5% 50 Hz ± 2% / 2,900 rpm 7,27 A (Y) 7.7	240 VD/415 VY ± 5% 7,03 A (Y) 8
7.4	7,27 A (Y) 7.7	. ()
7.4	7.7	. ()
		0
88,1% (IE3)		0
	88,1% (IE3)	88,1% (IE3)
	CEMP	
	IEC 60034-1	
	cast iron, TEFC	
	IM 2101 B34	
	2	
	4 kW - 5,5 HP	
	Ex-db IIB T4 Gb / IP55	
	CE	
	F/80°K	
	Continuous - S1	
	PTC available as option	
		4 kW - 5,5 HP Ex-db IIB T4 Gb / IP55 CE F/80°K

Arrangement

Model	Close-coupled N
Dimensions	340 x 726 x 394 mm (13 x 28,5 x 15,5")
Coating	Polyurethane enamel, average thickness of 100 µm
Color	RAL 5010 blue (standard)
Features	Close-coupled with rigid coupling "N"
Height connection	0.2 m (10")

Optionals

F	langed ports DN40 PN16 EN1092-1 Type B
F	langed ports 1"1/2 ANSI B16.1 Class 125 R.F.

Weight

Net weight

110 kg (243 lb)

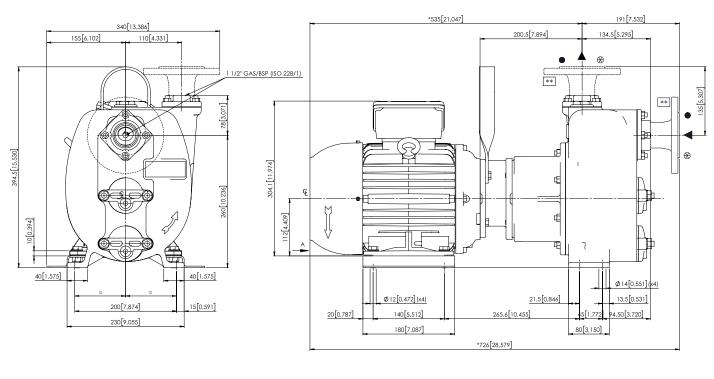
cod. 10042789 cod. 10042825

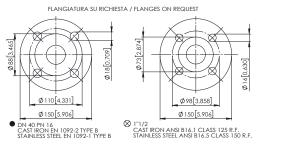
JX 1-180 B10 NT 20

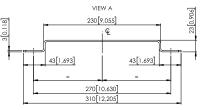


DIMENSIONS

mm [in]







PACKAGING DIMENSIONS

Dimensions

JX 1-180 B10 NT 20 (L x W x H mm) Gross weight (pump + packing)

